

ULTRA LEVEL PRL0801 Series

300 Watt U-Frame Power Supply for ITE Applications

FEATURES:

- ◆ Compact 300W with 1U height Power Density: 12.5 watts/cu in
- ◆ Active Power Factor Corrected to EN61000-3-2 Class D
- ◆ Built-in Remote On-Off, Power Good, Fan Fail Alarm
- Peak Power 600W within 500uS Duty Duration
- Variable Fan Speed & Low Acoustical Noise

High Quality & Reliable Component Usage

- ◆ Output Voltages from 2 ~ 60Vdc
- 4 Mechanical Options
- Full Range AC Input



E Type (Enclosed with end built-in fan): 3.2(W) x 6.5(L) x 1.6(H) inches



U Type (With Top cover): 3.2(W) x 5(L) x 1.66(H) inches.



U Type (U-Chassis only): 3.2(W) x 5(L)x 1.5(H) inches.



F Type (U-Chassis with top built-in fan): 3.2(W) x 5(L) x 2(H) inches.

PRODUCT SPECIFICATIONS:

Input Voltage: 90 ~ 264Vac full range, 47 ~ 63Hz.

Input Current: 5A at 90Vac.

Inrush Current: Max. 70A@230Vac & 35A@115Vac; cold start.

Power Factor Correction: PF>0.95 typical.

Transient Response: Returns to within 1% in less than 2.5mS for a 50% load change and the peak transient does not excess 5%. Overshoot: Turn-on & off overshoot < 5% over nominal voltage.

Efficiency: 75% ~ 89% depends on model. Turn On Delay: 1 second maximum at 230 Vac.

Hold Up Time: 16mS min @ 120Vac. at 80% of full load. Adjustability: Output user adjustable +/-5% minimum.

Fan Drive: 12VDC/300mA offering to drive an external fan.

Fan Fail (FF) Alarm: Designated as FF on pin 3 of CN3, two types of logical signal provided, contact manufacturer.

Remote On-Off: Designated as INH on pin4 of CN3, requires a low

signal to inhibit output.

Power Supply On: Green LED designated as LED1 on the PCB. Power Good: PG on CN3 goes high 100-500mS after DC regulation and low at least 1mS before loss of regulation (Open collector). Input Fusing Protection: One F5A/350V fuse inserted in primary. Over-Power Protection: 110~140% of I-Max; Auto-recovery. **Short Circuit Protection:** Trip without damage and auto-recovery. Switching Frequency: PFC 40K~66K Hz: PWM 55K~75K Hz. Over Voltage Protection: Unit latching down when output exceed 130% and recycle AC input to reset.

Over-Temperature Protection: Unit protected of excessive operating ambient 110°C±5 °C, and automatic recovery.

Warranty: 2 years.

Vibration: $5 \sim 50$ Hz, acceleration ± 7.35 m/s*s on X,Y and Z Axis.













Operating Temperature: 0°C to 70°C ambient, de-rating at 2.5% per degree from 50°C to 70°C.

Storage Temperature: -20 to 85 °C.

Operating Humidity: 5% to 90% RH, Non-condensing. Storage Humidity: 5% to 95% RH, Non-condensing. EMC: EN55032 class B conducted / radiated, EN61000-3-2, EN61000-3-3; EN55024 (IEC61000-4-2, IEC61000-4-3, IEC61000-4-4, IEC61000-4-5, IEC61000-4-6, IEC61000-4-8, IEC61000-4-11).

Safety Regulation: IEC/EN/UL 62368-1 Leakage Current: < 1mA @ 264Vac.

HI-POT Test: 1500 VAC input line to chassis (10mA DC cut off current); Isolating 3000VAC primary to secondary windings;

Primary to core 1500VAC. All for 3 sec.

Grounding Test: Apply 25 A from ground pin of the three prong plug to the far most earth. Max allowable resistance 0.1 ohm. MTBF: 100000 Hrs (according to MIL-HBK-217F) at 30 °C . Cooling:

U Type: U-Chassis @300W max. with 25CFM forced airflow; 150W convection cooling (same output ratings w/ top cover option). E Type: Enclosed with rear side built-in fan @300W max.

F Type: U-Chassis with top built-in fan @300W max.

Enclosure:

U Type: 5(L) x 3.2(W) x 1.5(H) inches.

U Type with top cover option: 5(L) x 3.2(W) x 1.66(H) inches.

E Type: 6.5(L) x 3.2(W) x 1.6(H) inches.

F Type: 5(L) x 3.2(W) x 2(H)inches.

Burn in: 45 +/- 5 degree C for 1 hour @230Vac with full load.

Weight: Maximum U-Type weight is 500g.



300 Watt U-Frame Power Supply for ITE Applications

OUTPUT VOLTAGE / CURRENT RATING CHART: Measured at output power connector.

Model	Output Range	Preset Voltage	Max. Output Power or Current			D: I
			Type U & E & F (forced air)	Type U (Convection)	Regulation	Ripple & Noise
PRL0801x-05	2 ~ 5V	5V	42A	20A	+/- 1%	1%
PRL0801x-09	7 ~ 11V	9 V	27.27A	13.64A	+/- 1%	1%
PRL0801x-12	12 ~ 13.8V	12 V	300W	150W	+/- 1%	1%
PRL0801x-15	14 ~ 16V	15 V	300W	150W	+/- 1%	1%
PRL0801x-18	17 ~ 22V	18V	300W	150W	+/- 1%	1%
PRL0801x-24	23 ~ 28V	24V	300W	150W	+/- 1%	1%
PRL0801x-30	29~ 34V	30V	300W	150W	+/- 1%	1%
PRL0801x-36	35 ~ 43V	36V	300W	150W	+/- 1%	1%
PRL0801x-48	44 ~ 52V	48V	300W	150W	+/- 1%	1%
PRL0801x-54	53 ~ 60V	54V	300W	150W	+/- 1%	1%

Note:

- * PRL0801 series are designated as PRL0801x-y where x can be **E** (Enclosed Type with rear side built-in fan) or **F** (U-Chassis Type with top side built-in fan) or **U** (U-Chassis), y can be **05**, **09**, **12**, **15**, **18**, **24**, **30**, **36**, **40**, **48**, **54**.
- * U Type: U-Chassis @300W max. with min. 25CFM forced airflow; 150W under convection cooling (Option: vented top cover).
- * E Type: Enclosed with rear side built-in fan @300W max.
- * F Type: U-Chassis with top built-in fan @300W max.
- * All output range are covered in agencies certification and the preset voltage will be set as standard models if any request is not preset output then should contact us in advance.
- * Ripple and noise is measured from 10KHZ to 20MHz bandwidth at output with parallel 0.1µF ceramic and 22µF electrolytic capacitors.
- * Providing peak power to 600W within 500uS for all models, longer duty duration need contact manufacture.
- * 1% minimum load is required to maintain the ripple and regulation.
- * Output is fully isolated.

OUTLINE DRAWING:

Input Connector (CN1):

U and F Type: Mating Molex Part No. VHR-5N or equivalent (5pin, 3 used), or Terminal Block: Howder M3 screws 3 pin 6.35mm center Part No. HD-601-3P; PCB Labeling: L=Line; N=Neutral; G=Chassis Ground.

E Type: IEC320 snap-in mounting type or Terminal Block: Howder HD-602-3P.

Output Connector (CN2):

Mating Molex Part No. VHR-6N

Terminal block-Dinkle P830N, M5 screws.

Output Pin Assignment:

(See table in right).

Mounting Inserts:

6Paces M3. Maximum Penetration 2.1 mm sees outline drawing for location.

Logic signal connector (CN3):

Mating JST XHP-4 or equivalent (CHYAO SHIUNN JS-2001-04);

Mating Pins: JST SXH-002T-P0.6 FOR AWG 30 to 26.

Fan driver connector (FAN1):

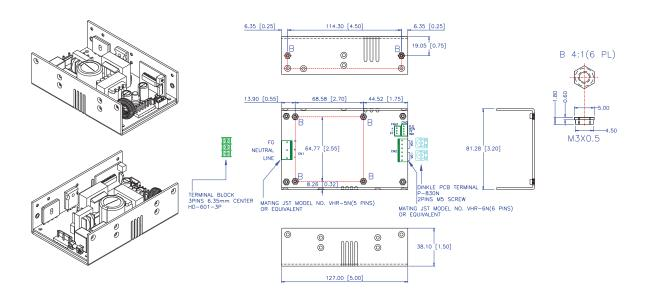
Mating connector is JST P/N XHP-3 (3 pins 0.98 pitch) or equivalent (CHYAO SHIUNN JS-2001-03).

Dinkle	Molex		
V+: Pin 2	V+: Pin 4 ~ 6		
V-: Pin 1	V-: Pin 1 ~ 3		

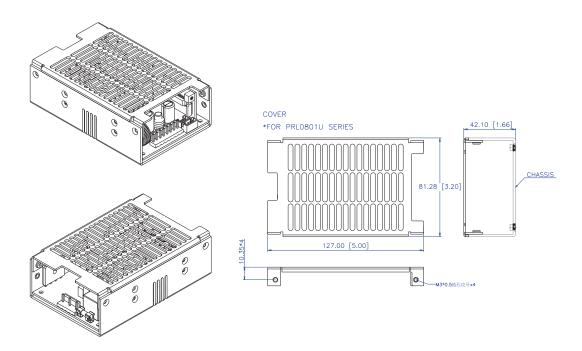


300 Watt U-Frame Power Supply for ITE Applications

U Type (U-Chassis only): 5(L) x 3.2(W) x 1.5(H) inches; Weight: 500g.



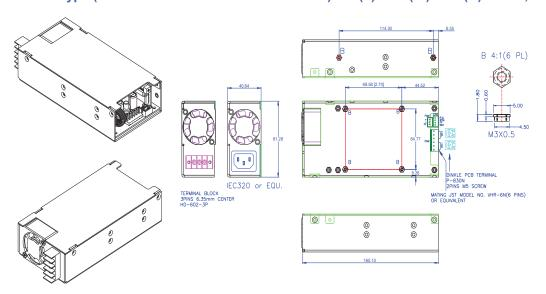
U Type (U-Chassis with Top Cover): 5(L) x 3.2(W) x 1.66(H) inches; Weight: 550g.





300 Watt U-Frame Power Supply for ITE Applications

E Type (Enclosed with Rear Side built-in Fan): 6.5(L) x 3.2(W) x 1.6(H)inches; Weight: 650g.



F Type (U-Chassis with Top built-in Fan): 5(L) x 3.2(W) x 2(H) inches; Weight: 600g.

